







PERFORMANCE FROM THE BEGINNING





Founders Alan Trusler and Dan Henry spent countless nights in the lab, determined to harness the powerful force of fire in ground-breaking new ways. Over the years, Quadra-Fire developed precision cast iron designs. Stunningly strong and detailed with powerful and efficient performance to match, the tradition lives on through these gas stoves.

WHY QUADRA-FIRE

For more than 30 years, Quadra-Fire has put performance and easy operation above all else. Today these ideals are vibrant and alive, blending our past with our present.

As the fire ignites, it remains clear **NOTHING BURNS LIKE A QUAD**.

QUADRA-FIRE GAS TECHNOLOGIES

Get maximum heat and high efficiencies with the Quadra-Fire Direct Vent technology system, delivering performance you can see. No need to light a pilot on the Topaz, Sapphire and Garnet gas stoves. Our IntelliFire ignition system allows you to push a button and enjoy the heat and control your room temperature with an optional wireless thermostat. The Hudson Bay includes a standing pilot that works without power, and an optional wireless remote lets you control room temperature.

INTELLIFIRE PLUS IGNITION SYSTEM



The IntelliFire™ Plus Ignition System (IPI Plus) is an advanced intermittent pilot ignition system with memory settings. IPI Plus constantly monitors ignition,

ensures safe functioning and conserves up to \$10/month in energy costs. To learn more about IntelliFire Technology, visit quadrafire.com.

DIRECT VENT TECHNOLOGY



Direct vent gas stoves remove 100% of combustion exhaust and fumes outside of the home. These sealed gas stoves provide optimal heat, conserve energy and ensure clean,

safe indoor air quality. To learn more about Direct Vent Technology, visit quadrafire.com.

COVER: SAPPHIRE SHOWN IN SIENNA BRONZE WITH STANDARD SAFETY SCREEN



BTU/Hr Input 26,000-37,000

262 sq. in.

Standard

Energuide CSA p.4.1-02¹ **70%**

U.S. Efficiency Steady State¹

68.6%

Actual Weight w/ Quartet front **275 lbs**

Flue Size **6-5/8"**







Classic Black



Mahogany



Sienna Bronze







TOPAZ » SOLITAIRE FRONT



BTU/Hr Input 19,500-25,000

Viewing Area 163 sq. in.

Brick Refractory **Standard**

Energuide CSA p.4.1-02¹ **76.2%** U.S. Efficiency Steady State¹ **70.8%** U.S. Efficiency AFUE¹ **68.6%** Actual Weight w/ Solitaire front 190 lbs

Flue Size 6-5/8"

Venting
Top or Rear







Classic Black



Mahogany



Sienna Bronze



SAPPHIRE >> SOLITAIRE FRONT



Classic Black

SAPPHIRE » QUARTET FRONT





GARNET » QUARTET FRONT





Classic Black



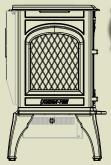


Mahogany



Sienna Bronze







GARNET » SOLITAIRE FRONT



BTU/Hr Input 28,000-42,000

Viewing Area **286 sq. in.**

Brick Refractory **Standard** Energuide CSA p.4.1-02¹ **64.0%** U.S. Efficiency Steady State¹ **84.0%** U.S. Efficiency AFUE¹ **67.3%**

Actual Weight **247 lbs**

Flue Size 6-5/8"

Venting **Top** Standard GFK-160A fan







HUDSON BAY FINISHING OPTION Accent your stove with a satin nickel finish grille.

ACCESSORIES



FAN KIT GFK-160A OPTIONAL FOR TOPAZ AND SAPPHIRE



FAN KIT BK-GAS OPTIONAL FOR GARNET



REMOTE CONTROLS:

TOPAZ, SAPPHIRE & GARNET





REMOTE CONTROLS: HUDSON BAY



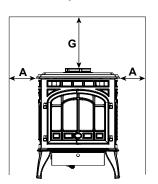
PROGRAMMABLE WALL THERMOSTAT: HUDSON BAY

STOVE COMPARISON

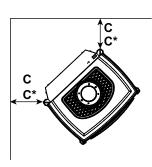
TOPAZ	SAPPHIRE	GARNET	HUDSON BAY
27-3/8	-22	17.778	32-34
29-1/2	19-3/4	23-59	23-15/16
BTU/HR INPUT » 26,000-37,000	BTU/HR INPUT >> 19,500-25,000	BTU/HR INPUT ²	BTU/HR INPUT >> 28,000-42,000
VIEWING AREA >> 262 sq. in.	VIEWING AREA » 163 sq. in.	VIEWING AREA » 97 sq. in.	VIEWING AREA » 286 sq. in.
BRICK REFRACTORY »Standard	BRICK REFRACTORY »Standard	** Not Available	BRICK REFRACTORY »Standard
ENERGUIDE CSA P.4.1-02 ¹ >> 70%	ENERGUIDE CSA P.4.1-02 ¹	ENERGUIDE CSA P.4.1-02 ¹	ENERGUIDE CSA P.4.1-02 ¹ » 64.0%
U.S.EFFICIENCY STEADY STATE ¹ »69%	U.S.EFFICIENCY STEADY STATE ¹ » 70.8%	U.S.EFFICIENCY STEADY STATE ¹ » 63%	U.S.EFFICIENCY STEADY STATE ¹ »84.0%
U.S.EFFICIENCY AFUE¹ » 68.6%	U.S.EFFICIENCY AFUE¹ » 68.6%	U.S.EFFICIENCY AFUE ¹ » 68.6%	U.S.EFFICIENCY AFUE¹ » 67.3%
ACTUAL WEIGHT W/ QUARTET FRONT » 275 lbs.	ACTUAL WEIGHT W/ QUARTET FRONT »190 lbs.	ACTUAL WEIGHT W/ QUARTET FRONT » 160 lbs.	ACTUAL WEIGHT » 247 lbs.
* 6-5/8"	**FLUE SIZE ** 6-5/8"	FLUE SIZE >> 6-5/8"	*6-5/8"
VENTING »Top or Rear	VENTING »Top or Rear	VENTING » Rear	VENTING » Top

CLEARANCES TO COMBUSTIBLES: TOPAZ, SAPPHIRE, GARNET													
INSTALLATION CLEARANCE	Α Ι				C*	D	D*	E (Max.)	F	G	G*	Н	
		В	B*	С								Top of pipe	Side of pipe
Topaz	6-1/2"	3"	5"	1"	2"	66-1/4"	N/A	36"	40"	36-3/4"	N/A	3"	1"
Sapphire	8-1/2"	1/4"	5"	3/8"	4"	54-5/8"	N/A	36"	39"	27"	N/A	3"	1"
Garnet	6"	2"	5"	2"	5"	55-1/4"	43"	36"	30"	32-1/2"	20-1/4"	3"	N/A

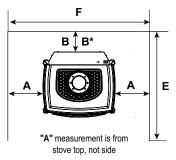
Ceiling / Sidewall



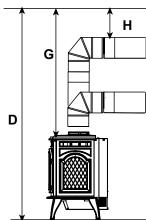
Corner Installation



Alcove Installation



Alcove Installation

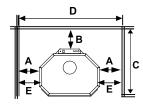


Note: Installation of optional blower does not affect minimum clearance dimensions, however, if frequent blower removal service is desired, clearance to the wall should be increased to B^* and C^* dimensions.

D* and G*= Horizontally vented, no vertical component

CLEARANCES TO COMBUSTIBLES: HUDSON BAY INSTALLATION CLEARANCE A B C D E F G H Hudson Bay 9-5/8" 1" 36" 46-1/2" 9" 4" 54" 21"

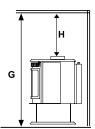
Backwall / Sidewall



Corner Installation



Alcove Installation



HEARTH PROTECTION REQUIREMENTS

A non-combustible hearth pad is not required. However, the floor beneath the appliance must be stable, level, and strong enough to support the appliance without a tipping hazard. It is permissible to place the appliance on carpet.

NOTE: Flooring beneath appliance may reach 90 degrees plus room ambient temperature. Check with flooring manufacturer for maximum temperature allowed on flooring surfaces.

Available From:



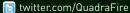
NOTHING BURNS LIKE A QUAD

www.quadrafire.com | 800-926-4356

Limited Lifetime Warranty³

The strongest in the industry, Quadra-Fire provides a limited lifetime warranty on the most important aspects: firebox and heat exchanger.

facebook.com/QuadraFire



👛 youtube.com/QuadraFirePower

QDF-1029U-0216

1: Efficiencies given for natural gas. For LP efficiencies, go to www.quadrafire.com.

2: Single heat setting only. No flame turndown

available

 $\textbf{3:} \ \mathsf{For} \ \mathsf{full} \ \mathsf{warranty} \ \mathsf{details} \ \mathsf{go} \ \mathsf{to} \ \mathsf{www.quadrafire.com}$

IMPORTANT - READ BEFORE YOU INSTALL! - Refer to the Owner/Installation Manual for complete clearance requirements and specifications. The images and descriptions in this brochure are provided to assist you in product selection only.

Quadra-Fire is a registered trademark of Hearth & Home Technologies. Product specifications and pricing subject to change without notice.

Fireplace, stove and insert surfaces get extremely HOT and can cause burns if touched. Keep a safe distance away. To learn more visit www.quadrafire.com/fireplacesafety